

District Health Assessment for Multiple District 403 through July 2021

WERNATIONIS.				Clubs							Mem	bership				Member	Strength	1	Cancella	tion	Re	ports	Finance	Le	adershi	р
Status/ District Number Name of Months in Status	s	Clubs in Status Quo		% Status Quo Clubs in Financia Suspensio	Clubs	Cancelled Clubs	Net	Members In Active Clubs	Current Members In Status Quo Clubs	Current Total Members Count	YTD Add	NetG YTD (incl Drop Activ	udes e and	YTD NetGrowth% (includes Active and Status Quo)	Months Ago		% of Clubs with less than 20 members	Cancelle Club	e Members ed Lost Due to Cancelled Clubs	% of Clubs Cancelled for Non-Financia I	% No MMR in 3 Months	% No Officer Report in 12 months	% of Clubs with balance 90+ days	Number of Zone Chairs Recorded	Number of Region Chairs Recorde	Officers Vacancies **
403 A1	66	0	66	6 0%	0	0	0	1546	0	1546	4	14	-10	-0.64%	1,451	23	27%	0	0	0%	12%	15%	0%	13	4 2r	d VDG
403 A2	83	1	84	1 100%	2	0	2	2087	20	2107	68	19	49	2.38%	1,696	25	21%	0	0	0%	1%	1%	5%	17	4	
403 A3	54	2	56	6 100%	0	0	0	1519	35	1554	10	20	-10	-0.64%	1,468	28	11%	0	0	0%	7%	2%	7%	12		t VDG,2nd DG
403 A4	56	1	57	7 100%	0	0	0	1483	3 24	1507	7	0	7	0.47%	1,335	26	26%	0	0	0%	2%	2%	7%	11	0	
403 B1	78	12	90	83%	5	0	5	1583	196	1779	136	28	108	6.46%	1,570	20	49%	0	0	0%	22%	11%	32%	19	7	
	337	16	353	88%	7	0	7	8218	3 275	8493	225	81	144	1.72%	7,520	25	29%	0	0	0%	10%	7%	12%	72	21	



District Health Assessment for Multiple District 404 through July 2021

WIERNATION S.				Clubs							Meml	bership				Member	Strength		Cancella	tion	Re	ports	Finance	L(eadership
Status/ District Number Name of Months in Status *	Active Clubs	Clubs in Status Quo		% Status Quo Clubs in Financia Suspensior	Clubs	Cancelled Clubs	Net	Current Members In Active Clubs		Current Total Members Count	YTD Add	Neto YTD (inc Drop Acti	cludes ive and	YTD letGrowth% (includes Active and Status Quo)	Months Ago	Member	% of Clubs with less than 20 members	Cancelle Club	d Lost Due to	% of Clubs Cancelled for Non-Financia I	% No MMR in 3 Months	% No Officer Report in 12 months	% of Clubs with balance 90+ days	Number of Zone Chairs Recorded	Number District of Officers Region Vacancies Chairs ** Recorded
404 A1	112	0	112	0%	0	0	0	2668	0	2668	50	24	26	0.98%	2,322	24	39%	0	0	0%	4%	9%	26%	31	13
404 A2	56	7	63	100%	0	0	0	1418	134	1552	39	25	14	0.91%	1,361	25	32%	0	0	0%	2%	10%	37%	23	9 2nd VDG
404 B1	104	0	104	0%	0	0	0	2606	0	2606	32	27	5	0.19%	1,933	25	30%	0	0	0%	8%	0%	9%	32	13
404 B2	84	0	84	0%	1	0	1	2208	0	2208	56	12	44	2.03%	1,613	26	27%	0	0	0%	10%	10%	13%	27	10 2nd VDG
	356	7	363	100%	1	0	1	8900	134	9034	177	88	89	0.99%	7,229	25	33%	0	0	0%	6%	7%	20%	113	45



District Health Assessment for Multiple District 410 through July 2021

7	WERNATIONAL P				Clubs							Meml	pership				Member	Strength		Cancellat	tion	Rep	orts	Finance	Le	eadership	
	Status/ trict Number me of Months in Status *	Active Clubs	Clubs in Status Quo		% Status Quo Clubs in Financial Suspensior	Clubs		Net	Current Members In Active Clubs	Members	Current Total Members Count	YTD Add	YTD (inclu Drop Active	owth Ne ides (and A	YTD etGrowth% (includes Active and tatus Quo)	Member Count 12 Months Ago	Member	% of Clubs with less than 20 members	Cancelle Club	d Lost Due to	% of Clubs Cancelled for Non-Financia I	% No MMR in 3 Months	% No Officer Report in 12 months	% of Clubs with balance 90+ days	Number of Zone Chairs Recorded		District Officers /acancies **
410	E T(24)	66	0	66	0%	0	4	-4	948	0	948	10	3	7	0.74%	980	14	79%	48	0	100%	0%	0%	0%	11	6	
410	W T(24)	56	0	56	0%	0	0	0	984	0	984	11	11	0	0.00%	1,016	18	66%	0	0	0%	0%	0%	2%	12	5	
		122	0	122	0%	0	4	-4	1932	0	1932	21	14	7	0.36%	1,996	16	73%	48	0	100%	0%	0%	1%	23	11	



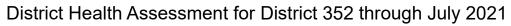
District Health Assessment for Multiple District 411 through July 2021

WERNATIONAL				Clubs							Meml	bership				Member	Strength		Cancella	tion	Re	orts	Finance	Le	eadership
Status. District Numbe Name of Month in Status	Clubs	Clubs in Status Quo	i	% Status Quo Clubs in Financia Suspension	Clubs	Cancelled Clubs	Net	Current Members In Active Clubs		Current Total Members Count	YTD Add	Net(YTD (inc Drop Acti	ludes ve and	YTD NetGrowth% (includes Active and Status Quo)	Months Ago	Member	% of Clubs with less than 20 members	Averag Cancell Club Age	ed Lost Due to	% of Clubs Cancelled for Non-Financia I	% No MMR in 3 Months	% No Officer Report in 12 months	% of Clubs with balance 90+ days	Number of Zone Chairs Recorded	Number District of Officers Region Vacancies Chairs ** Recorded
411 A	65	0	65	0%	0	0	0	1604	0	1604	46	4	42	2.69%	1,561	25	32%	0	0	0%	17%	12%	3%	16	7
411 B 411 C P	45 23		47 25	100% 100%	0	0	0				10 16	41 7	-31 9	-2.11% 1.36%	1,530 601		30% 20%	0	0	0% 0%	0% 8%	2% 12%	23% 20%	13 5	5 4 2nd VDG
	133	4	137	100%	0	0	0	3657	7 56	3713	72	52	20	0.54%	3,692	28	29%	0	0	0%	9%	9%	13%	34	16



District Health Assessment for Multiple District 412 through July 2021

The state of the s	PRIATIONAL				Clubs							Meml	bership				Member	Strength	1	Cancellat	tion	Rep	oorts	Finance	Le	eadership	
	Status/ ict Number ie of Months in Status *	Active Clubs	Clubs in Status Quo		% Status Quo Clubs in Financial Suspension	Clubs	Cancelled Clubs	Net	Current Members In Active Clubs		Current Total Members Count	YTD Add	YTD (inclue Drop Active	owth No des and A	YTD etGrowth% (includes Active and tatus Quo)	Member Count 12 Months Ago	Member	% of Clubs with less than 20 members	Cancelle Club Age	d Lost Due to	% of Clubs Cancelled for Non-Financia I	% No MMR in 3 Months	% No Officer Report in 12 months	% of Clubs with balance 90+ days	Number of Zone Chairs Recorded		**
412	P	47	2	49	100%	0	0	0	933	14	947	10	8	2	0.21%	802	20	59%	0	0	0%	8%	4%	18%	14	3	
412 E	3 P	20	0	20	0%	0	0	0	528	0	528	12	13	-1	-0.19%	485	26	40%	0	0	0%	15%	5%	10%	7	1	
		67	2	69	100%	0	0	0	1461	14	1475	22	21	1	0.07%	1,287	22	54%	0	0	0%	10%	4%	16%	21	4	



THE PRINTING OF THE PRINTING O			Clubs							Mem	bership				Member	Strength	1	Cancella	ation	Re	ports	Finance	Le	eadership	<u>) </u>
Status/ District Number Name of Months in Status *	Active Clubs	Clubs in Status Quo	Total % Status Clubs Quo Clubs in Financi Suspensio	Clubs		Net	Current (Members N In Active II Clubs	lembers/		YTD Add	Neto YTD (inc Drop Act	cludes ive and	YTD NetGrowth% (includes Active and Status Quo)	Count 12 Months Ago		Clubs with less	Cancello Club Age	ed Lost Due to	% of Clubs Cancelled for Non-Financia I	% No MMR in 3 Months	% No Officer Report in 12 months	% of Clubs with balance 90+ days	Number of Zone Chairs Recorded		Officers Vacancies **
352	58	5	63 100%	0	0	0	1342	105	1447	20	8	12	0.84%	1,357	23	32%	0	0	0%	32%	33%	17%	0	1 1st VD0	VDG,2nd
	58	5	63 100%	0	0	0	1342	105	1447	20	8	12	0.84%	1,357	25	32%	0	0	0%	32%	33%	17%	0	1	

District Health Assessment for District 409 through July 2021

CW)	FRNATIONAL	-		Clubs							Mem	bershi	р			Member	Strength		Cancella	tion	Rep	orts	Finance	Le	eadersl	nip
	Status/ ict Number ne of Months in Status *	Active Clubs	Clubs in Status Quo	Total % Status Clubs Quo Clubs in Financia Suspension	Clubs		Net	Current (Members M In Active In Clubs	lembers		YTD Add	YTD Drop	(includes Active and	YTD NetGrowth% (includes Active and Status Quo)	Months Ago	Member	% of Clubs with less than 20 members	Cancelle Club	ed Lost Due to	% of Clubs Cancelled for Non-Financia I	% No MMR in 3 Months	% No Officer Report in 12 months	% of Clubs with balance 90+ days	Number of Zone Chairs Recorded	of	
409	T(24)	27	12	39 100%	0	0	0	550	316	866	1	11	-10	-1.14%	860	20	38%	0	0	0%	21%	28%	51%	0	,	2nd VDG,GLT,GMT ,GST
		27	12	39 100%	0	0	0	550	316	866	1	11	-10	-1.14%	860	32	38%	0	0	0%	21%	28%	51%	0	0	

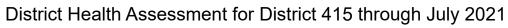
District Health Assessment for District 413 through July 2021

	TERNATIONAL			Clubs							Meml	bership			Member	Strength	_	Cancella	tion	Rep	oorts	Finance	Le	eadership	
	Status/ rict Number ne of Months in Status *	Active Clubs	Clubs in Status Quo	Total % Statu Clubs Quo Clubs in Financ Suspens	Clubs	Cancelled S Clubs	Net	Current Members N In Active II Clubs		Current Total Members Count	YTD Add	YTD (includ	wth NetGrowth%	Count 12 Months Ago		% of Clubs with less than 20 members	Cancelle Club	ed Lost Due to	% of Clubs Cancelled for Non-Financia I	% No MMR in 3 Months	% No Officer Report in 12 months	% of Clubs with balance 90+ days	Number of Zone Chairs Recorded	Number District of Officers Region Vacancies Chairs ** Recorded	
413	T(9)	42	7	49 100%	C	0	0	966	128	1094	7	0	7 0.64%	1,142	23	35%	0	0	0%	16%	10%	47%	13	5	
		42	7	49 100%	C	0	0	966	128	1094	7	0	7 0.64%	1,142	26	35%	0	0	0%	16%	10%	47%	13	5	



District Health Assessment for District 414 through July 2021

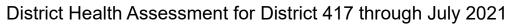
7	WTERNATION IN				Clubs							Memb	ership			Member	Strength		Cancella	tion	Rep	orts	Finance	Le	eadership	
	Status/ trict Number me of Months in Status *	Active Clubs	Clubs in Status Quo	Clubs		Clubs	Clubs	Net		Members			YTD (include: Drop Active an	•	6 Count 12 Months Ago		with less	Cancelle Club	ed Lost Due to	% of Clubs Cancelled for Non-Financia I	% No MMR in 3 Months	% No Officer Report in 12 months	% of Clubs with balance 90+ days	Number of Zone Chairs Recorded	Number I of C Region Va Chairs Recorded	Officers
414	Р	46	1	47	100%	0	0	0	1006	22	1028	6	6	0 0.00%	818	22	45%	0	0	0%	26%	11%	21%	8	3	
		46	1	47	100%	0	0	0	1006	22	1028	6	6	0 0.00%	818	22	45%	0	0	0%	26%	11%	21%	8	3	



INTERNAT	IONAL			Clubs							Mem	bership			Membe	r Strength	1	Cancella	ition	Re	ports	Finance	L(eadership
Name	Status/ Number of Months in Status *	Active Clubs	Clubs in Status Quo	Total % Status Clubs Quo Clubs in Financi Suspensio	Clubs	Cancelled Clubs	Net	Current Members In Active Clubs			YTD Add	YTD (inclu Drop Active	TD YTD rowth NetGrowth udes (includes e and Active and s Quo) Status Quo	% Count 12 Months I Ago		Clubs with less	Cancello Club Age	Due to	% of Clubs Cancelled for Non-Financia I	% No MMR in 3 Months	% No Officer Report in 12 months	% of Clubs with balance 90+ days	Number of Zone Chairs Recorded	Number District of Officers Region Vacancies Chairs ** Recorded
415	Р	25	1	26 100%	0	0	0	419	8	427	1	5	-4 -0.93%	359	17	73%	0	0	0%	42%	38%	27%	0	0
		25	1	26 100%	0	0	0	419	8	427	1	5	-4 -0.93%	359	17	73%	0	0	0%	42%	38%	27%	0	0



TATE	RWATIONAL			Clubs							Mem	bership			Member	Strength		Cancella	tion	Re	ports	Finance	Le	eadership
	Status/ ct Number e of Months in Status *	Active Clubs	Clubs in Status Quo	Total % Status Clubs Quo Clubs in Financia Suspension	Clubs	Clubs	Net	Current Members I In Active I Clubs		Current Total Members Count	YTD Add	YTD (included Drop Active)	wth NetGrowth	% Count 12 Months I Ago		% of Clubs with less than 20 members	Cancelle Club	ed Lost Due to	% of Clubs Cancelled for Non-Financia I	% No MMR in 3 Months	% No Officer Report in 12 months	% of Clubs with balance 90+ days	Number of Zone Chairs Recorded	Number District of Officers Region Vacancies Chairs ** Recorded
416	T(12)	49	8	57 100%	0	0	0	1048	110	1158	4	6	-2 -0.17%	1,318	21	46%	0	0	0%	26%	19%	21%	7	2
		49	8	57 100%	0	0	0	1048	110	1158	4	6	-2 -0.17%	1,318	24	46%	0	0	0%	26%	19%	21%	7	2



MIERMATIONAL	_		(Clubs							Mem	bership				Member	Strength		Cancella	tion	Rej	ports	Finance	Le	eadership
Status/ District Number Name of Months in Status *	Active Clubs	Clubs in Status Quo	Clubs		Clubs		Net	Members I In Active I			YTD Add	Net(YTD (inc Drop Acti	ludes ve and	YTD NetGrowth% (includes Active and Status Quo)	Count 12 Months Ago		with less	Cancelle Club Age	ed Lost Due to	% of Clubs Cancelled for Non-Financia I	% No MMR in 3 Months	% No Officer Report in 12 months	% of Clubs with balance 90+ days	Number of Zone Chairs Recorded	Number District of Officers Region Vacancies Chairs ** Recorded
417	68	1	69	100%	0	0	0	1506	12	1518	9	15	-6	-0.39%	1,620	22	38%	0	0	0%	0%	0%	1%	13	5
	68	1	69	100%	0	0	0	1506	12	1518	9	15	-6	-0.39%	1,620	22	38%	0	0	0%	0%	0%	1%	13	5



District Health Assessment for District 418 through July 2021

7	WTERNATIONAL.		Clubs							Membership								Strength	Cancellation			Reports		Finance L		_eadership	
	Status/ trict Number me of Months in Status *	Clubs	Clubs in Status Quo	Clubs	% Status Quo Clubs n Financial uspension	Clubs	Clubs	Net		Members			YTD (included Drop Active a	wth NetGre les (incl	owth% udes e and	Count 12 Months Ago	Count	% of Clubs with less than 20 members	Cancelle Club	ed Lost Due to	% of Clubs Cancelled for Non-Financia I	% No MMR in 3 Months	% No Officer Report in 12 months	% of Clubs with balance 90+ days	Number of Zone Chairs Recorded	Number I of C Region Va Chairs Recorded	Officers
418	Р	36	1	37	100%	0	0	0	1006	30	1036	19	4	15 1.4	17%	800	28	19%	0	0	0%	0%	0%	3%	6	0	
		36	1	37	100%	0	0	0	1006	30	1036	19	4	15 1.4	17%	800	29	19%	0	0	0%	0%	0%	3%	6	0	



District Health Assessment for Ident 5941 - Rep of South Sudan - UND through July 2021

WIERNATIONAL P	Clubs							Membership								Strength	Cancellation			Reports		Finance	Le	Leadership	
Status/ District Number Name of Months in Status *	Active Clubs	Clubs in Status Quo		% Status Quo Clubs in Financial Suspensior	Clubs	Cancelled Clubs	Net	Current Members I In Active Clubs		Current Total Members Count		YTD (includes Drop Active an	•	Count 12 Months Ago		% of Clubs with less than 20 members	Cancelle Club	d Lost Due to	% of Clubs Cancelled for Non-Financia I	% No MMR in 3 Months	% No Officer Report in 12 months	% of Clubs with balance 90+ days	Number of Zone Chairs Recorded	of	Officers Vacancies **
ldent 5941 - Rep of South Sudan	1	0	1	0%	0	0	0	31	0	31	0	0	0 0.00%	23	31	0%	0	0	0%	0%	0%	100%	0	0	
	1	0	1	0%	0	0	0	31	0	31	0	0	0.00%	23	31	0%	0	0	0%	0%	0%	100%	0	0	



MERNATIONA	Clubs								Membership							Member Strength		Cancellation			Reports		Leadership		o
Status/ District Number Name of Months in Status *	Active Clubs	Clubs in Status Quo	Clubs		Clubs	Clubs	Net	Current Members I In Active I Clubs	Members		YTD Add	YTD (include Drop Active a		Months d Ago	Member	% of Clubs with less than 20 members	Averag Cancell Club Age	ed Lost Due to	% of Clubs Cancelled for Non-Financia I	% No MMR in 3 Months	% No Officer Report in 12 months	% of Clubs with balance 90+ days	Number of Zone Chairs Recorded	Number of Region Chairs Recorded	Officers Vacancies
Ident 5947 - SOMALIA	4	1	5	100%	0	0	0	80	25	105	0	0	0 0.00%	103	20	0%	0	0	0%	60%	20%	40%	0	0	
	4	1	5	100%	0	0	0	80	25	105	0	0	0 0.00%	103	26	0%	0	0	0%	60%	20%	40%	0	0	

^{* -} District Status: P - Provisional, T - Transitional.

^{** -} District Officers Vacancies: DG - District Governor, 1st VDG - First Vice District Governor, 2nd VDG - Second Vice District Governor.